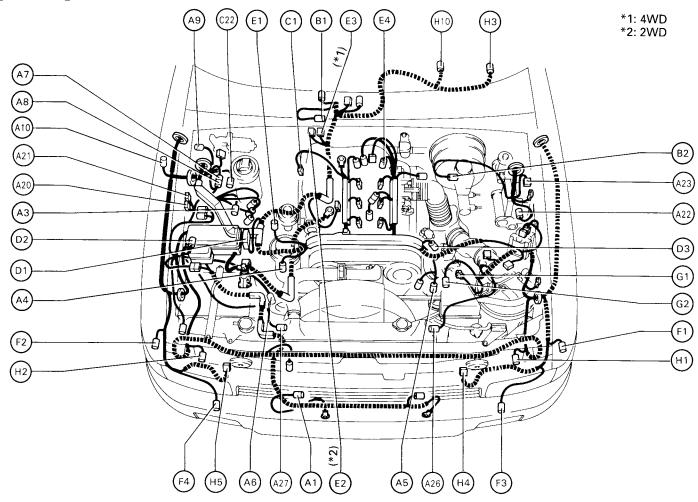
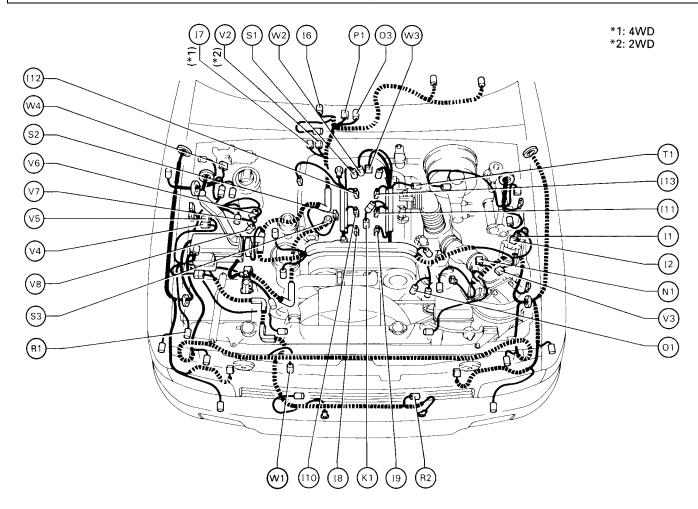
[3VZ-E]



- A/C Condenser Fan Motor
- 3 A/C Idle Up VSV
- A/C Magnetic Clutch
- ADD Indicator SW Α
 - ABS Actuator (Rear Wheel ABS)
- ABS Check Connector ABS Check Connector Α
- ABS Relay (Rear Wheel ABS)
- 10 Auto Antenna Motor
- ABS Relay (4Wheel ABS) ABS Relay (4Wheel ABS) Α
- ABS Actuator (4Wheel ABS)
- ABS Actuator (4Wheel ABS) Α
- ABS Speed Sensor Front Left (4Wheel ABS)
- ABS Speed Sensor Front Right (4Wheel ABS)
- Back-Up Light SW (for M/T) В
- В 2 Brake Fluid Level SW
- Cold Start Injector
- 22 Cruise Control Actuator (Motor Type)
- Data Link Connector 1 (Check Connector) Daytime Running Light Resistor (for Canada) D
- D Distributor (for 3VZ–E)

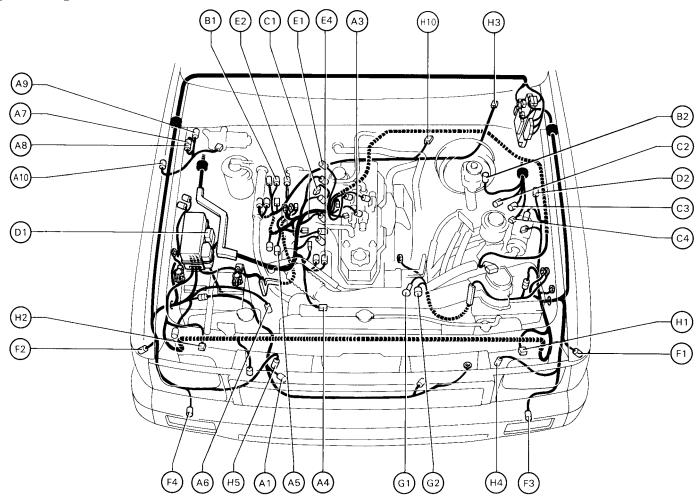
- EGR Gas Temp. Sensor
- Electronically Controlled Transmission Solenoid Ε (for 3VZ-E 2WD, 22R-E)
- Е **Electronically Controlled Transmission Solenoid** and Vehicle Speed Sensor (for 3VZ-E 4WD)
- Ε Engine Coolant Temp. Sensor (EFI Water Temp. Sensor)
- Front Parking Light LH Front Parking Light RH
- F Front Turn Signal Light LH
- Front Turn Signal Light RH
- G Generator (Alternator)
- G Generator (Alternator)
- Headlight LH Headlight RH Η 2
- 3 Heated Oxygen Sensor (Oxygen Sensor) Main Н
- Horn LH Н
- Horn RH
- Heated Oxygen Sensor (Oxygen Sensor) Sub



- I 1 Igniter (for 3VZ–E)
- I 2 Ignition Coil (for 3VZ–E)
- I 6 Indicator SW (for Transfer, M/T)
- 7 Indicator SW (for Transfer Position, A/T 3VZ–E), Transfer Fluid Temp. Sensor (for 3VZ–E) and Transfer Oil Pressure SW (for ADD 3VZ–E)
- I 8 Injector No. 1
- 9 Injector No. 2
- I 10 Injector No. 3
- 11 Injector No. 4
- I 12 Injector No. 5 (for 3VZ–E)
- 13 Injector No. 6 (for 3VZ–E)
- K 1 Knock Sensor
- N 1 Noise Filter (for Ignition)
- O 1 Oil Pressure SW
- O 3 Oil Temp. Sensor (for 4WD A/T 3VZ-E)
- P 1 Park/Neutral Position SW (Neutral Start SW) and Back–Up Light SW (for A/T)

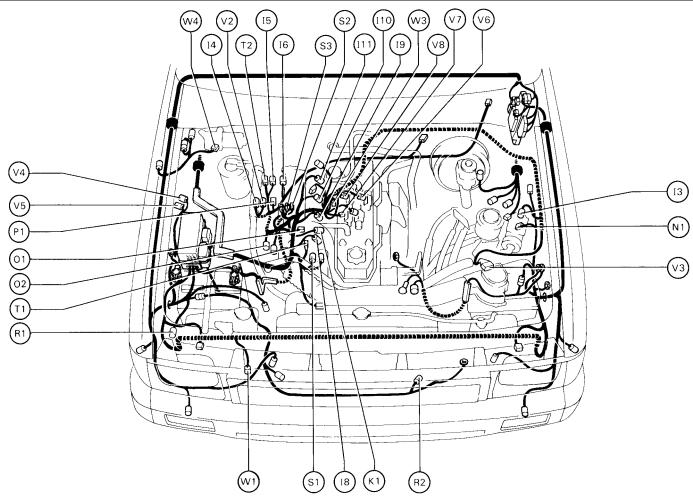
- R 1 Rear Washer Motor
- R 2 Resistor (for Condenser Fan)
- S 1 Start Injector Time SW
- S 2 Starter
- S 3 Starter
- T 1 Throttle Position Sensor
- V 2 Vehicle Speed Sensor (Speed Sensor) (for Electronically Controlled Transmission)
- V 3 Volume Air Flow (Air Flow Meter)
- V 4 VSV (for 2WD, ADD)
- V 5 VSV (for 4WD, ADD)
- V 6 VSV (for PAIR)
- V 7 VSV (for EGR)
- / 8 VSV (for FPU)
- W 1 Washer Motor
- W 2 Water Temp. SW (for 3VZ-E)
- W 3 Water Temp. Sensor
- W 4 Wiper Motor

[22R-E]



- 1 A/C Condenser Fan Motor Α
- 3 A/C Idle-Up VSV Α
- 4 A/C Magnetic Clutch
- Α 5 ADD Indicator SW
- 6 ABS Actuator
- **ABS Check Connector**
- Α **ABS Check Connector**
- Α 9 **ABS Relay**
- Auto Antenna Motor Α 10
- Back-Up Light SW (for M/T)
- 2 Brake Fluid Level SW В
- Cold Start Injector
- Cruise Control Actuator
- CCCC Cruise Control Vacuum Pump
- Cruise Control Vacuum SW
- Data Link Connector 1 (Check Connector)
- Daytime Running Light Resistor (for Canada)

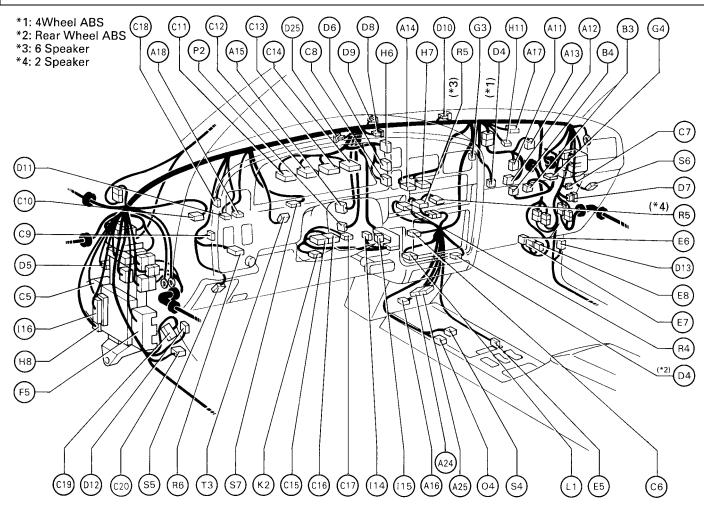
- EGR Gas Temp. Sensor Е
- Е Electronically Controlled Transmission Solenoid (for 22R-E)
- Ε Engine Coolant Temp. Sensor (EFI Water Temp. Sensor)
- Front Parking Light LH
- F 2 Front Parking Light RH
- Front Turn Signal Light LH 3
- Front Turn Signal Light RH
- Generator (Alternator) Generator (Alternator) G
- G 2
- Headlight LH
- Headlight RH
- Н Heated Oxygen Sensor (Oxygen Sensor) Main
- Horn LH
- Н 5 Horn RH
- 10 Heated Oxygen Sensor (Oxygen Sensor) Sub



- I 3 Ignition Coil and Igniter (for 22R–E)
- I A Indicator SW (for Transfer, A/T 22R-E) and Transfer Oil Pressure SW (for ADD, w/ Electronically Controlled Transmission 22R-E)
- I 5 Indicator SW (for Transfer L4 Position SW) (for A/T 22R–E)
- I 6 Indicator SW (for Transfer, M/T)
- l 8 Injector No. 1
- 9 Injector No. 2
- I 10 Injector No. 3
- 11 Injector No. 4
- K 1 Knock Sensor
- N 1 Noise Filter (for Ignition)
- O 1 Oil Pressure SW
- O 2 Oil Temp. SW (for 4WD A/T 22R-E)
- P 1 Park/Neutral Position SW (Neutral Start SW) and Back–Up Light SW (for A/T)

- R 1 Rear Washer Motor
- R 2 Resistor (for Condenser Fan)
- S 1 Start Injector Time SW
- S 2 Starter
- S 3 Starter
- T 1 Throttle Position Sensor
- T 2 Transfer Neutral Position SW
- V 2 Vehicle Speed Sensor (Speed Sensor) (for Electronically Controlled Transmission of 22R–E)
- V 3 Volume Air Flow (Air Flow Meter)
- V 4 VSV (for 2WD, ADD)
- 5 VSV (for 4WD, ADD)
- V 6 VSV (for PAIR)
- V 7 VSV (for EGR)
- V 8 VSV (for FPU)
- W 1 Washer Motor
- W 3 Water Temp. Sender
- W 4 Wiper Motor

Position of Parts in Instrument Panel



- 11 A/C Amplifier
- A/C Cut Relay (for 4WD A/T Α 12 of 3VZ-E)
- A/C Thermistor and A/C Triple Pressure SW (A/C Dual and Single Pressure SW)
- A/C SW Α 14
- 15 ADD Control Relay
- ABS Deceleration Sensor (Rear Wheel ABS) Α 16
- ÀBS ECU (Rear Wheel ABS)
- Α 18 Auto Antenna Control Relay
- ABS ECU (4Wheel ABS) Α 24
- ABS ECU (4Wheel ABS) Α 25
- Blower Motor В
- В Blower Resistor
- С Cassette Relay Block (Defogger Relay, POWER Fuse)
- Cigarette Lighter
- Circuit Opening Relay
- 0000000 Clock
 - Clutch Start Cansel SW
- Clutch Start SW 10
- Combination Meter
- Combination Meter **Combination Meter**
- C Combination Meter
- Combination SW
- 16 Combination SW
- CC 17 Combination SW Cruise Control Clutch SW

- 19 Cruise Control ECU
- Č 20 Cruise Control Main Relay
- D Daytime Running Light Relay (Main)
- Daytime Running Light D Relay No. 4
- Defogger SW
- D
- Diode (for ADD)
 Diode (for Power Window) D
- Diode No. 1 (for Daytime Running D Light System)
- Diode No. 2 (for Daytime Running D 10 Light System)
- D Door Control Relay
- D 12
- Door Courtesy SW Front LH Door Courtesy SW Front RH D 13
- D 25 Diode (for Rear Power Window)
- **Electronically Controlled** Ε Transmission Pattern Select SW
- Engine Control Module (Engine and Ε Electronically Controlled Transmission ECU (A/T), Éngine ECU (M/T)
- Engine Control Module (Engine and Е Electronically Controlled Transmission ECU (A/T), Éngine ECU (M/T)
- Engine Control Module (Engine and Ε **Electronically Controlled Transmission** ECU (A/T), Éngine ECU (M/T)
- Fuse Block (20A DEFOG, 15A REAR ANTI LOCK, 20A ECU-IG)

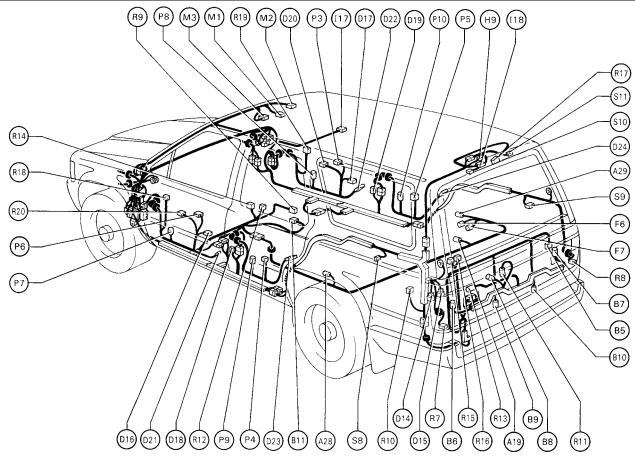
- 3 Glove Box Light Glove Box Light SW
- Н Hazard SW
- Heater Blower SW Н

G

G

- Н
- Horn Relay
- Headlight Auto Cut ECU Н (4Wheel ABS)
- Ignition Key Cylinder Light
- Ignition SW and Unlock Warning ŠW
- Integration Relay 16
- Key Interlock Solenoid
- 1 Light Reminder Relay
- O/D Main SW
- Ρ Parking Brake SW 2
- R Radio
- Radio and Player R
- Radio and Player R 5
- R Rheostat
- S Shift Lock ECU
- S 5 Speaker LH
- S SPeaker RH
- S Stop Light SW
- Т 3 Turn Signal Flasher

Position of Parts in Body



- ABS Speed Sensor (Rear Wheel ABS)
- ABS Speed Sensor Rear LH (4Wheel ABS) Α 28
- ABS Speed Sensor Rear RH (4Wheel ABS) Α
- Back Door Control SW R 5
- В 6 Back Door Lock Detection SW LH
- Back Door Lock Detection SW RH В
- В Back Door Unlock Warning SW
- В Back-Up and License Plate Light LH
- Back-Up and License Plate Light RH В 10
- Buckle SW В
- Diode (for Rear Interior Light) D 14
- Diode (for Rear Window Defogger) D 15
- D Door Courtesy Light LH
- Door Courtesy Light RH D 17
- Door Courtesy SW Rear LH D 18
- Door Courtesy SW Rear RH D 19
- Door Lock Control SW RH D 20
- D Door Lock Motor, Door Unlock Detection SW, Door Key Lock and Unlock Detection SW LH
- Door Lock Motor, Door Unlock Detection SW, Door D Key Lock and Unlock Detection SW RH
- D Door Lock Motor Rear LH
- Door Lock Motor Rear RH D
- Fuel Pump 6
- Fuel Sender
- High Mounted Stop Light Н
- Interior Light (for Front)
- Interior Light (for Rear)

- Μ Map Light
- Moon Roof Control SW 2 M
- Moon Roof Motor Μ
- Ρ Power Window Control SW Front RH
- Ρ Power Window Control SW Rear LH
- Р Power Window Control SW Rear RH
- Power Window Master SW and Door Lock Control Ρ SW
- Р Power Window Motor Front LH
- Power Window Motor Front RH Р
- Р Power Window Motor Rear LH 9
- Р Power Window Motor Rear RH 10
- 7
- R Rear Combination Light LH
- Rear Combination Light RH R 8 R 9 Rear Heater
- Rear Power Window and Rear Wiper Control Relay R 10
- Rear Power Window Limit SW R 11
- Rear Power Window Lock SW Rear Power Window Motor R 13
- Rear Power Window SW R 14
- R 15 Rear Window Defogger (+)
- Rear Window Defogger (-) R 16
- Rear Wiper Motor R 17
- Remote Control Mirror LH R 18
- R Remote Control Mirror RH 19
- R 20 Remote Control Mirror SW
- Speaker Rear LH S
- S Speaker Rear RH 9
- S 10 Squaker Speaker Rear LH
- Squaker Speaker Rear RH